

Imtakt's 10th anniversary product

The world 's first multi-mode ODS column

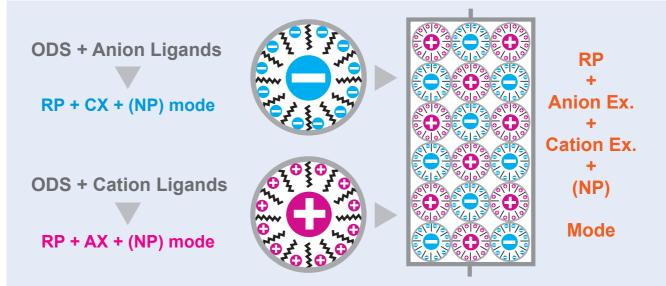
Anion Exchange + Cation Exchange + Normal Phase + Reversed Phase

Scherzo SM-C18

Simultaneous analysis for both cationic and anionic compounds ODS + IEX or Reversed Phase + Normal Phase For polar compounds LC-MS compatible without using ion-pair reagent

Purified Porous Silica / Particle Size 3um / Pore Size 13nm / ODS + Anion Exchange + Cation Exchange Ligands

Appearance of revolutionary multi-mode ODS column



Imtakt has developed a revolutionary multi-mode ODS column.

Many biomaterials / metabolites are ionic and cannot be retained on conventional ODS columns. Recent solutions for this issue have the following limitations:

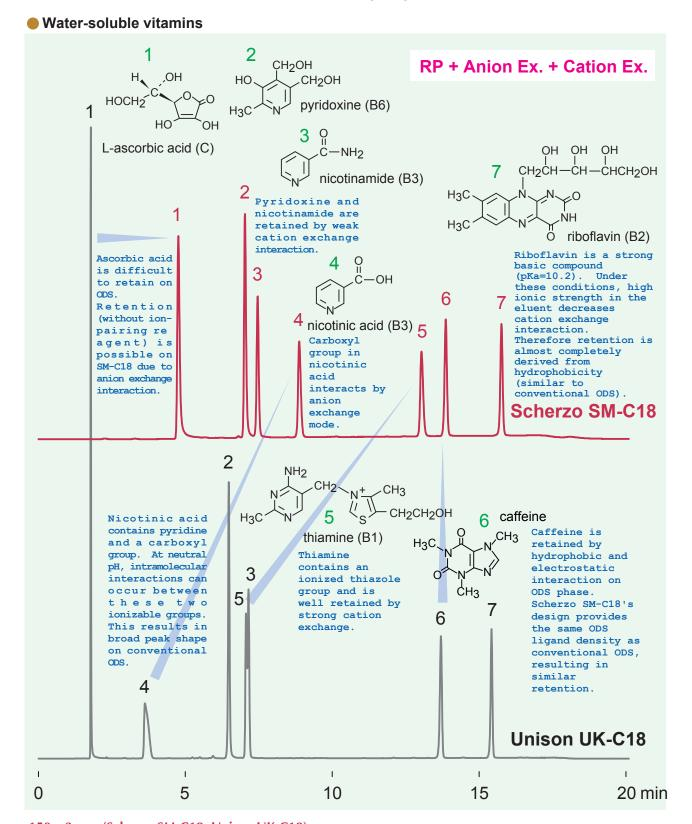
- * Ion-pairing RP chromatography is not compatible with LC-MS
- * Aqueous NP (HILIC) fails to separate polar & non-polar compounds

Scherzo SM-C18 can solve many of these problems. SM-C18 contains ODS+cation+anion ligands and can be used to separate highly polar compounds. Unlike other mixed-mode RP columns, Scherzo SM-C18 contains ODS ligands, and shows similar behavior to conventional ODS columns for non-ionic compounds. In addition, the IEX ligands on SM-C18 are highly polar and provide normal phase mode. This allows for both RP + NP separation mode.

This next generation (multi-mode) ODS column expands the separation possibilities for the ODS phase.

Separation mechanism on multi-mode ODS (RP + Anion Ex.+ Cation Ex.)

Scherzo SM-C18 is a multi-mode ODS column that provides the following modes of separation: reversed-phase, anion exchange, and cation exchange. These interactions enable the separation of water-soluble vitamins without the use of ion-pairing reagents.



150 x 3 mm (Scherzo SM-C18, Unison UK-C18)
A: 3mM ammonium formate
B: 25mM ammonium formate /acetonitrile = 80 / 20
0 - 100%B (0 - 15 min)

0.4 mL/min (8-9MPa), 37 deg.C, 260 nm

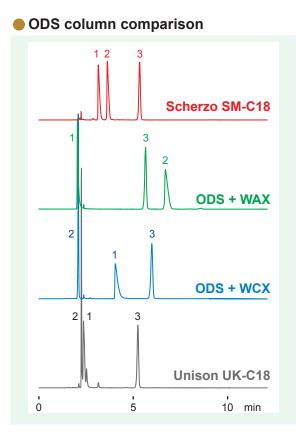
2 uL (0.08-1.5ug, diluted with 0.1M ammonium formate)

The mobile phase contains low salt concentration and does not require ion-pairing reagents. A dual gradient consisting of organic solvent strength (RP) and ionic strength (IEX) is effective at producing a balanced separation for these water-soluble vitamins.

It is sometimes necessary to add salt to a sample solution containing both anions and cations. This can help to prevent solute intermolecular interactions.

Separation mechanism on multi-mode ODS (RP + Anion Ex.+ Cation Ex.)

Conventional ODS columns can struggle to retain polar ionic compounds. But Scherzo SM-C18 will be useful in separating both anionic and cationic compounds.



 $1 \qquad \begin{array}{c} CH_3 & CI^- \\ N^+ - CH_3 \\ CH_3 \end{array} \qquad \begin{array}{c} 2 \\ SO_3H \\ CH_3 \end{array} \qquad \begin{array}{c} 3 \\ C \\ CH_2 \\ CH_2 \end{array}$

benzenesulfonic acid benzamide phenyltrimethylammnonium

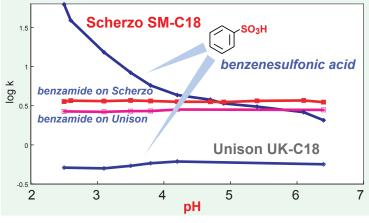
Strong ionic compounds, such as quaternary amines or sulfonic acids, can be difficult to retain / separate on conventional ODS. Mixed-mode RP columns have a single ionic ligand (anion or cation) and struggle to retain both acidic and basic compounds. Separation of both acids and bases require two different methods with two different mixed-mode RP columns. In contrast, the multi-mode ODS column, Scherzo SM-C18, consists of both anionic and cationic ligands. Separation of both cations and anions is possible using one column and one method.

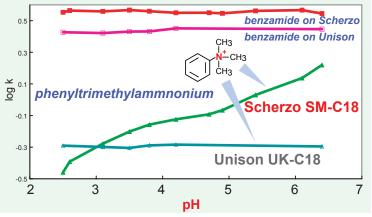
150 x 3 mm 50 mM ammonium formate /acetonitrile = 85 /15 0.4 mL/min (8-9MPa), 40 deg.C, 260nm

> Because Scherzo SM-C18 is a multi-mode column consisting of ODS+cation+anion ligands, retention for ionic compounds can be affected by eluent pH. In the figures to the left, strong ionic solutes like sulfonic acid and quaternary amine have poor retention on conventional ODS column (regardless of eluent pH). However, retention for these ionic compounds on Scherzo SM-C18 (IEX) is dependent upon eluent pH (due to changes in ionic interaction). The data shows that 7 retention for acidic compounds is highest using low pH conditions, highest for basic compounds using high pH conditions, and constant for neutral compounds (regardless of eluent pH).

> > Scherzo SM-C18 provides hydrophobic interaction and ion exchange interaction (including both anion and cation exchange). Changing organic strength and ionic strength on Scherzo SM-C18 can provide different selectivity for ionic compounds. This multimode ODS column provides different selectivity than conventional ODS, and will be a powerful tool for separation scientists.

pH dependency to retention



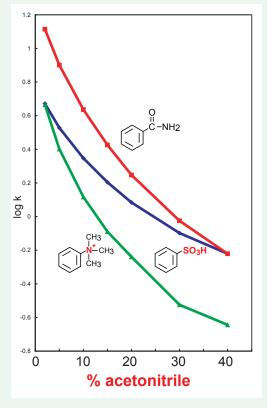


(50mM HCOOH - 50mM HCOONH4) /acetonitrile = 85 /15, 40 deg.C

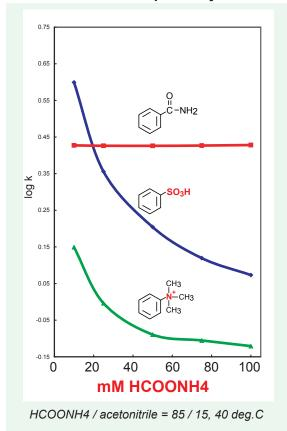
Effect of pH, organic solvent, salt concentration, and temperature on solute elution

Elution properties may be affected by eluent pH, organic solvent composition, salt concentration, and temperature.

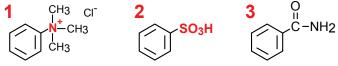
Organic solvent dependency to retention



50mM HCOONH4 / acetonitrile, 40 deg.C



Salt concentration dependency to retention



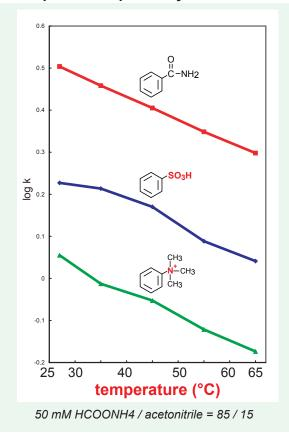
benzenesulfonic acid benzamide phenyltrimethylammnonium

One of the benefits to using Scherzo SM-C18 is its ability to retain ionic compounds. Elution for ionic compounds is dependent upon many parameters.

The figure to the left shows the relationship between organic solvent concentration and retention. The substituted benzene rings have the following properties: base (quaternary amine), acid (sulfonic acid), and neutral (amide). Each solute has unique ionic properties. As a result, elution for these ionic compounds changes with decreasing ionic strength (due to increasing organic solvent composition).

The figure to the lower left shows retention vs. salt concentration. Benzamide (neutral) is unaffected by salt concentration. However, retention for the ionic compounds is affected by salt concentration. The data to the lower right shows retention vs. temperature. These three solutes have hydrophobic properties and therefore show decreasing retention with increasing temperature.

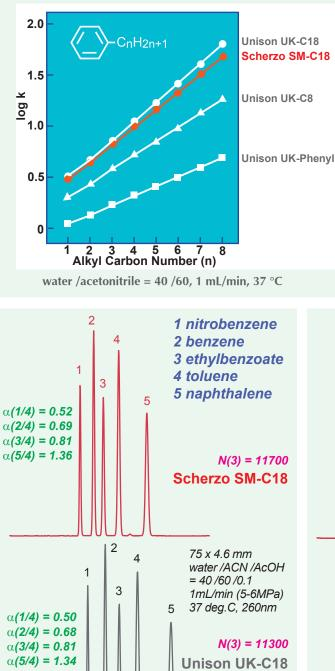
Temperature dependency to retention



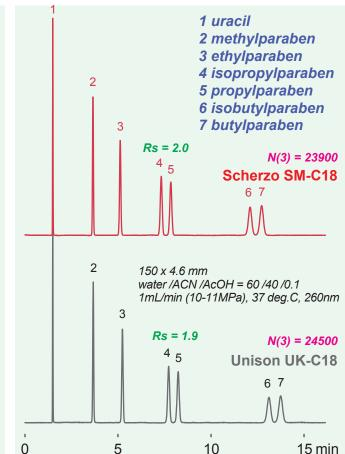
Separation mechanism on multi-mode ODS (Reversed-phase)

The main mode of interaction for Scherzo SM-C18 is hydrophobicity (via the ODS ligand). Scherzo SM-C18 is designed to get similar results as conventional ODS column (Unison UK-C18) for hydrophobic neutral compounds.

Hydrophobicity



Hydrophobic interaction is an important interaction for the ODS phase. Scherzo SM-C18 has similar hydrophobicity as conventional ODS column. The figure to the left shows the relationship between retention and alkyl carbon number (n) of alkylbenzenes. slope (log k / CH2) indicates The hydrophobicity; the data shows hydrophobicity for Scherzo SM-C18 is similar to that of Unison UK-C18. Therefore, using SM-C18 and UK-C18 (under the same experimental condtions) may be useful for tracking elution behavior of ionic compounds.



neutral hydrophobic This indicates that SM-C18.

4 min

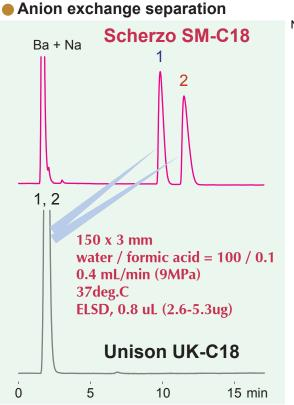
2

0

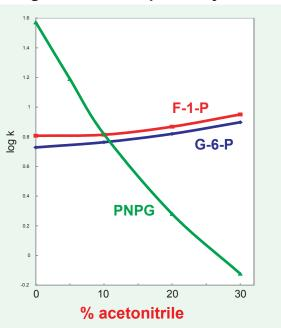
Comparison of hydrophobic compounds shows This data shows similar results for separation of isomers similar elution for SM-C18 and UK-C18. on SM-C18 and UK-C18. This indicates that molecular Resolution and column performance is similar. recognition of hydrophobic compounds on SM-C18 is the same as conventional ODS columns. This excellent compounds are not affected by ionic ligands on performance is observed on all Imtakt 3um particle products (including multi-mode ODS).

Separation mechanism on multi-mode ODS (Ion Exchange)

A multi-mode ODS column, Scherzo SM-C18, can be used as an ion-exchange column when strong ionic compounds do not interact with reversed-phase ligands.

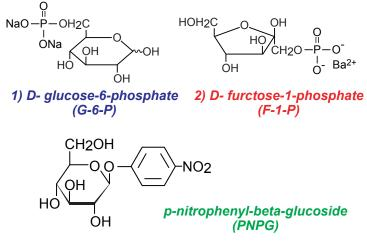


Organic solvent dependency to retention



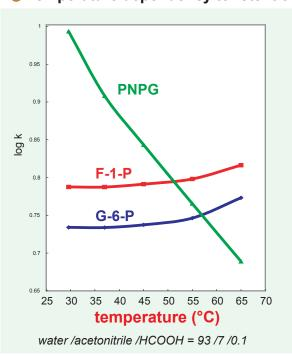


PNPG contains a phenol group and shows decreasing retention with increasing organic solvent. In contrast, sugar phosphates (highly polar anionic compounds) seem to exhibit normal phase behavior. This can be useful for LC-MS applications where the addition organic solvent improves ionization efficiency.



Scherzo SM-C18 retains strong ionic compounds.

The figure to the left shows that glycophosphates (low pKa values) interact strongly with cation ligands on the stationary phase. These compounds are retained under 100% aqueous conditions. Highly polar compounds, which are retained via ionic interaction (and do not interact with non-polar ligands), can also elute under normal phase conditions (see figure below).

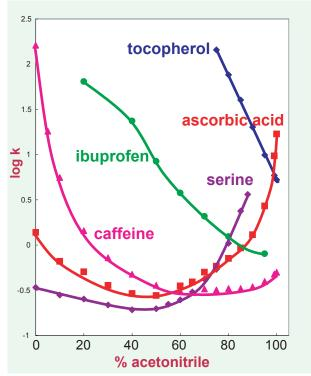


PNPG shows decreasing retention at elevated temperatures due to hydrophobicity. In contrast, sugar phosphates show no loss in retention at elevated temperatures. Therefore, column temperature can be tuned to provide a balanced separation between polar and hydrophobic compounds.

Temperature dependency to retention

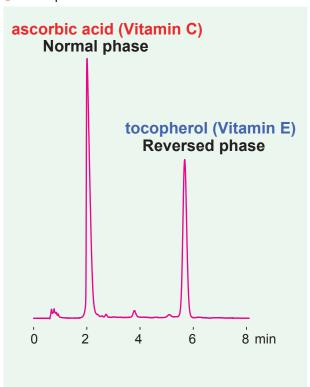
Separation mechanism on multi-mode ODS (Reversed-phase + Normal phase)

The main mode of separation for Scherzo SM-C18 is reversed-phase. But normal phase mode may also be useful for highly polar compounds.



Relationship between organic solvent and retention

Example for RP + NP mode at the same time



Scherzo SM-C18, 50 x 3 mm water /acetonitrile /formic acid = 5 /95 /0.1 0.4 mL/min, 37 deg.C, 270 nm The figure to the left shows the relationship between acetonitrile concentration and retention on Scherzo SM-C18.

Tocopherol is a non-polar compound and requires high organic solvent composition for elution. Ibuprofen, an acidic and middle-polar compound, also shows reversed-phase elution.

Caffeine is polar, but does have some hydrophobicity; retention is reduced as acetonitrile is increased up to 60% (RP), but increases as acetonitrile goes past 80% (NP).

Ascorbic acid is highly polar; retention is reduced as acetonitrile is increased up to 40% (RP), but increases as acetonitrile goes past 50% (NP).

Serine is highly polar (zwitter ion) and is difficult to retain on conventional ODS. Retention on SM-C18 increases over 50% organic (NP).

Low polarity compounds are retained on SM-C18 via reversed-phase mode. In contrast, polar compounds may be retained via normal phase mode.

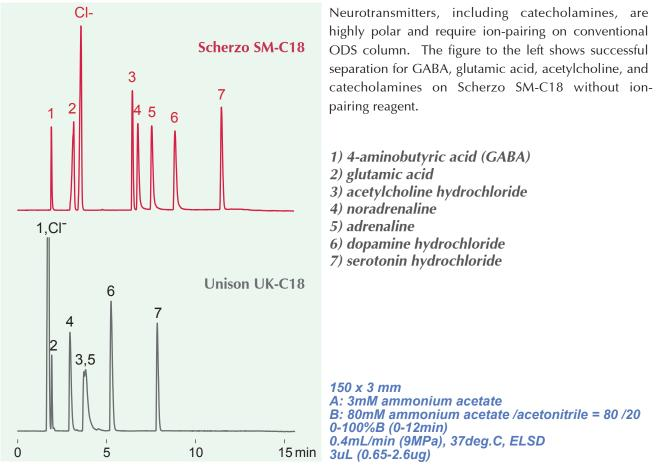
Vitamin formulation often includes both Vitamin C and Vitamin E. The polarity of these compounds is quite different and difficult to analyze with one method.

The figure to the left shows both compounds are separated by using reversed-phase + normal phase. As mentioned above, tocopherol elutes via reversed-phase, but ascorbic acid is retained via normal phase at high organic composition. Therefore, separation is possible under isocratic elution with optimized eluent composition. This method will be useful for vitamin C and E analysis at quality control laboratories.

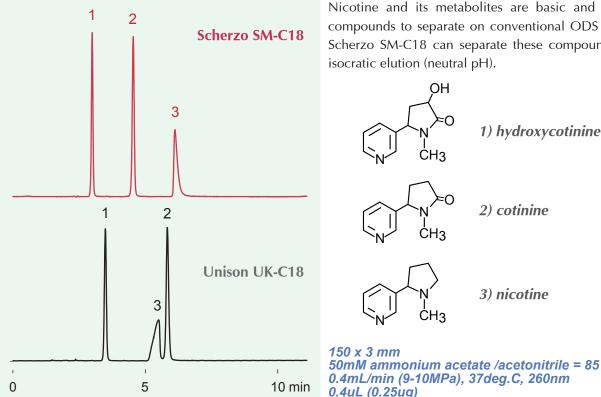
Application for polar compounds

The multi-mode ODS column, Scherzo SM-C18, will increase separation possibilities over conventional ODS phase by combining basic RP + anion + cation + NP mode.

Neurotransmitters



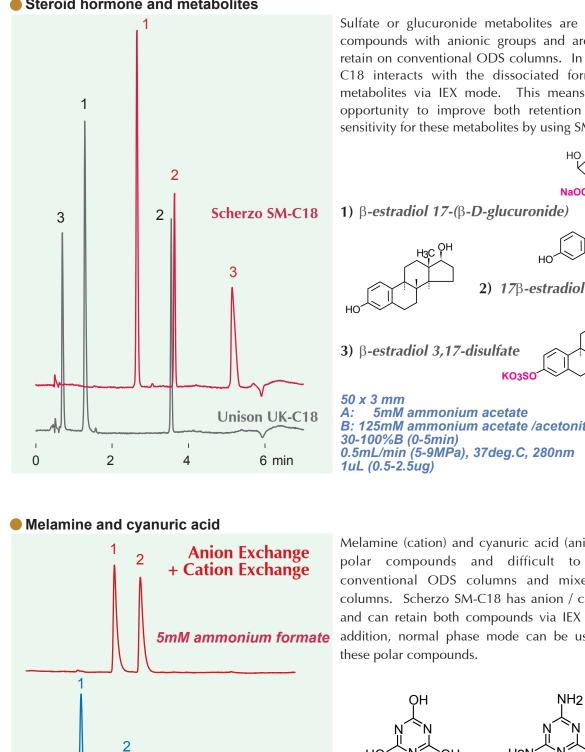
Nicotine and metabolites



Nicotine and its metabolites are basic and difficult compounds to separate on conventional ODS column. Scherzo SM-C18 can separate these compounds with

50mM ammonium acetate /acetonitrile = 85 /15 0.4mL/min (9-10MPa), 37deg.C, 260nm 0.4uL (0.25ug)

Application for polar compounds



Steroid hormone and metabolites

Sulfate or glucuronide metabolites are highly polar compounds with anionic groups and are difficult to retain on conventional ODS columns. In contrast, SM-C18 interacts with the dissociated forms of these metabolites via IEX mode. This means there is an opportunity to improve both retention and LC-MS sensitivity for these metabolites by using SM-C18.

ÒН

H₃C

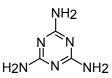
H₃C OSO3K

NaOOĊ

B: 125mM ammonium acetate /acetonitrile = 20 /80 0.5mL/min`(5-9MṔa), 37deg.C, 280nm

Melamine (cation) and cyanuric acid (anion) are both polar compounds and difficult to retain on conventional ODS columns and mixed-mode RP columns. Scherzo SM-C18 has anion / cation ligands and can retain both compounds via IEX mode. In addition, normal phase mode can be used to retain

HO



1) cyanuric acid

2) melamine

5mM ammonium formate /acetonitrile = 7 / 93

10 min

Normal Phase

5

0

Scherzo SM-C18, 150 x 3 mm 0.4mL/min (4-9MPa), 37deg.C, ELSD 3uL (1.5ug, 2.5%NH4OH)

Recommendations for Scherzo SM-C18

Scherzo SM-C18 consists of ODS, anion, and cation ligands. The stationary phase interacts with ionic solutes which can sometimes lead to fluctuating retention and separation (due to electric charge between eluent and stationary phase). The following recommendations should be considered for reproducibility and ruggedness.

Confirm the reproducibility by repeat-injections

Variable retention / separation can be observed during repeat injections due to variable dissociation of ligands on the stationary phase. To confirm optimized condition, several injections are recommended. If retention is not reproducible, it is recommended to either increase ionic strength in eluent or change to gradient elution.

Salt concentration in sample solution

Acidic and basic compounds in sample solution may interact with each other forming complexes which can have a detrimental effect on peak shape due to undesirable dispersion within the column. It is therefore recommended to add salt, acid, or alkali to the sample solution in order to avoid this problem.

Do not use pH meter. Buffer in eluent should be prepared by mixing of acid and base solutions

Buffers prepared with pH meters (e.g. titrate to desired pH) are not reproducible. Precision for [salt] and pH is crucial for buffers used with HPLC. It is strongly recommended to prepare buffers by measuring appropriate volumes of (equal concentration) acid and base solutions. Please refer to the relationship between acid/base volume ratio and pH table below. Buffer concentration should be optimized for each method.

Acetate Buffer (room temp.)											
20mM CH ₃ COOH	10	9	8	7	6	5	4	3	2	1	0
20mM CH ₃ COONH ₄	0	1	2	3	4	5	6	7	8	9	10
pН	3.2	3.8	4.1	4.3	4.6	4.7	4.8	5.0	5.3	5.6	6.8
Formate Buffer											
50mM HCOOH	10	8	6	4	2	2	1 ().5	0.2	0.1	0
50mM HCOONH4	0	2	4	6	8	8	9 9	9.5	9.8	9.9	10
pН	2.5	3.1	3.5	3.8	4.2	24	.7 4	1.9	5.4	6.1	6.4

pH values in the table to the left were measured under room temperature and fixed concentration. These pH values will vary slightly due to differences in temperature and concentration. Appropriate volumes of (equal concentration) acid and base solutions should be measured and mixed in order to achieve desired pH. After mixing of buffered solution, appropriate volume of organic should be added in order to achieve desired aqueous / organic composition.

Crdering Information

Sch	e <mark>rzo</mark> SM-	C18 Particle	: 3um Silica, Pore	Size: 30nm, Liga	nd: ODS + Anion Ex	change + Cation	Exchange 3		
Length Product Code									
(mm)	1 mm I.D.	1.5 mm I.D.	2 mm I.D.	3 mm l.D.	4.6 mm I.D.	6 mm I.D.	10 mm I.D.		
10	-	-	SM020	SM030	SM000	-	-		
20	-	-	SM029	SM039	SM009	-	-		
30	SM011	SM071	SM021	SM031	SM001	SM061	SM0P1		
50	SM012	SM072	SM022	SM032	SM002	SM062	SM0P2		
75	SM013	SM073	SM023	SM033	SM003	SM063	SM0P3		
100	SM014	SM074	SM024	SM034	SM004	SM064	SM0P4		
150	SM015	SM075	SM025	SM035	SM005	SM065	SM0P5		
250	SM016	SM076	SM026	SM036	SM006	SM066	SM0P6		
500	-	-	-	-	SM007	-	-		

🎵 Guard Holder 🕧 C	olumn coupler enclosed)	🎵 Guard Cartridge SM-C18					
Separation column ID	Product Code	Separation column ID	Product Code	Note			
for 1 - 6 mm I.D.	GCH01S	for 1-1.5 mm I.D.	GCSM0C	5 x 1 mm, 3 pcs			
		for 2 - 6 mm I.D.	GCSM0S	5 x 2 mm, 3 pcs			
for 10 mm I.D.	GCH02M	for 10 mm I.D.	GCSM0M	10 x 8 mm, 2 pcs			